Link your upgraded PACER Account to your ECF Account

You have an upgraded individual PACER Account, and would like to file in ECF
**Note that this step cannot be completed until the North Daktoa Bankruptcy
Court is live on NextGen on May 18, 2020 and it is a one-time procedure.**

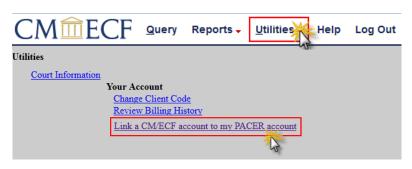
- Click on the NextGen ECF Link on the North Dakota Bankruptcy website: www.ndb.uscourts.gov
- 2. Click on the District of North Dakota Document Filing System link



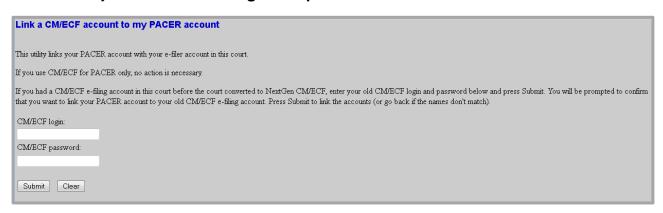
3. Login with your **upgraded PACER** username and password.



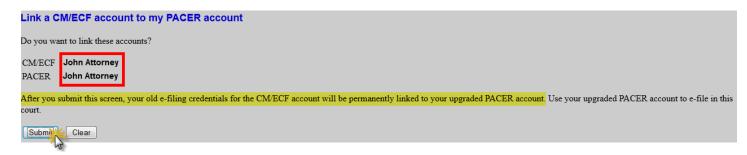
4. Click on Utilities and select Link a CM/ECF account to my PACER account.



5. Enter your current ECF login and password. Click Submit.



6. Ensure that the **CM/ECF account** and **PACER account** listed are accurate. If so, click **Submit**. **Note that your <u>individual PACER account</u> should be listed. DO NOT link a shared firm PACER account to your CM/ECF account.**



7. You have successfully linked your account. Refresh your screen (press F5) to see the Civil and Criminal menu items for filing.

Note that you will now only use your new PACER username and password to login to both PACER and ECF.